SP2023 Week 14 • 2023-04-30

Image OSINT, Shodan, and Zoomeye

David An and Pomona Carrington-Hoekstra



Announcements

- End of the semester go brrrrrr
- Good luck on finals week and make sure you are taking care of yourself <3



Disclaimer

Do not do ANYTHING (OSINTing, performing recon, etc.) on other people, business entities, or related without EXPLICIT CONSENT from the party mentioned.

If you do come across something accidentally, please act in good faith.



Image OSINT

One large puzzle that you have some pieces but have to fill in the rest.

Many tools are available to use to find information on a target

- Images:
 - Google reverse image search
 - tineye
 - Google Maps street view
 - exif.tools
 - Some clever observations



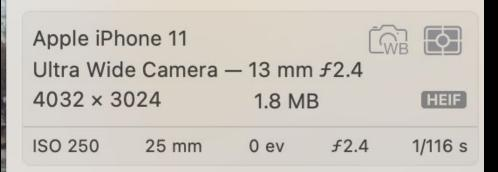
EXIF Data

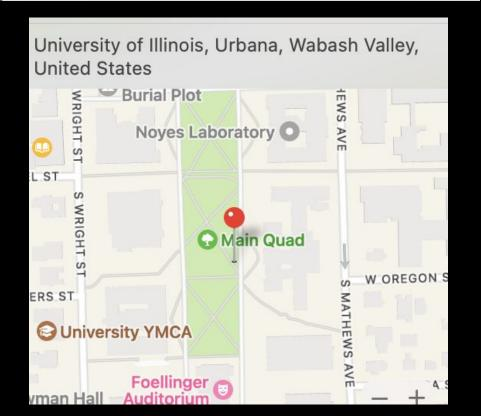
- EXIF stands for Exchangeable Image File
 - Think of it as your metadata for image files.
 - Usually, this is one of the first things to do given an image, see if you can find a location that it narrows down spots.
 - However, much of modern programs scrub <u>all exif data</u> meaning you can not get any information from this
 - Example of EXIF data + Example challenge from LACTF23











Date and Time

Camera Information

Location lol



CATS! (LACTF23)



misc/CATS!

burturt

683 solves / 107 points

CATS OMG I CAN'T BELIEVE HOW MANY CATS ARE IN THIS IMAGE I NEED TO VISIT CAN YOU FIGURE OUT THE NAME OF THIS CAT HEAVEN?

Answer is the domain of the website for this location. For example, if the answer was ucla, the flag would be lactf{ucla.edu}.

Flag (solved)

Submit



exif.tools to the rescue

Location₽	Lanai Cat Sanctuary
Location Created City⊮	Lanai City
Location Created Country Code⊌	US
Location Created Country Name⊌	United States
Location Created Province State⊮	НІ
Location Created Sublocation⊮	Lanai Cat Sanctuary
City⊮	Lanai City
Country⊮	United States



What happens if exif is scrubbed?

In most cases (99%), it won't be that easy and you will need to do some little searching

 In that case, use landmarks and other small notices inside of the picture combined with Google Street View



Late night cruise

Using Google Reverse Image Search to find results:

- David is on a drive, find out what road he is driving on
- Strategy:
 - Reverse image search a similar location
 - Use street view to find the street

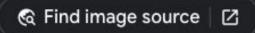















Search Text Translate

About Destination...



is istockphoto.com

American Town

Architecture And City...



facebook.com

Greensburg Police FOP

56 | Greensburg PA





University Research
Park | Livability:...



Old Montreal Ghost
Tour - Book Online at...






B butlerplaza.net 21 N Butler St Butler Plaza - 208 | Butler...



travelandleisure.co...
6 Best Road Trips From
Chicago | Travel...



Surrounding Landmarks

- David managed to drive all the way over here but is lost, can you find out where he is ?
- Strategy:
 - Signs seem clear,
 - Flags
 - architecture





Flags

Not your CTF Flags

- Allows us to narrow it down to Quebec, Canada
- Still too broad of a range





Storefront

Aha, we have a storefront now that we can simply look up:

 Bibi Compagnie and Chapelier







Alamy



: More

Tools

chapeller store

alamy

stock photo

chapeaux





Collections SafeSearch on

historic buildings

X



Bibi et Compagnie / Chapelier à Québec ...

Yelp

S Bibi et Compagnie

Rue Gameau, Québec, Quebec...





OSINT on People

OSINT on people:

- Finding email address schemes
- Locating someone
- Answering security questions

Tools:

- Google
- Social media platforms (esp if your target is always online)
 - Linkedin, Facebook, Instagram
- Public records
 - i.e. Tax/Real Estate Records for addresses/past history

OSINT on Machines

OSINT on machines:

- Finding unsecured IP cameras, IoT devices, or control panels
- Listing machines with a certain vulnerability

Most hackers aren't finding zero-days, they're exploiting human error!



Shodan and ZoomEye

- Search engines for ports open to the internet
- Each site's crawler runs a port scan on every IP address it can
- Results are searchable: Shodan is paid, ZoomEye is free
 - UIUC students can get free Shodan subscriptions
 - Both have excellent python libraries for parsing results







Shodan and ZoomEye

How can security researchers use these tools?

- Monitor your own network
- Find how many devices are affected by a CVE
- Find compromised devices
- Scan the infrastructure of a malicious actor
- Find phishing websites by searching for a logo

Commonly used for routers and IoT devices -- people tend to forget about these devices being vulnerable/unsecured

shodan.io, zoomeye.org

Shodan and ZoomEye CLIs

- Install through pip
 - pip install shodan; pip install zoomeye
- Authenticate using your API key
- Make searches, get easily-parsable data

To parse Shodan data in Python, use shodan.helpers.{iterate_files, open_file, write_banner}

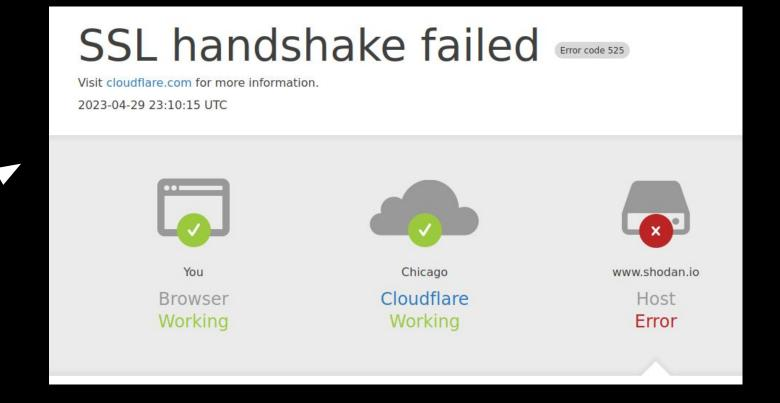


Shodan and ZoomEye

Note: as of Saturday, Shodan is down: ((as of Sunday it's back)

I'm using ZoomEye for these demonstrations, but they work on

Shodan too.

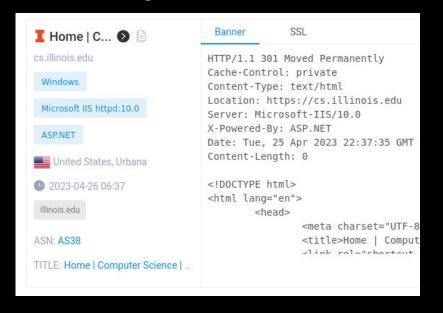




- Example: searching a hostname
 - On ZoomEye



- Finds all subdomains of the hostname, SSL information, which software is running on each one



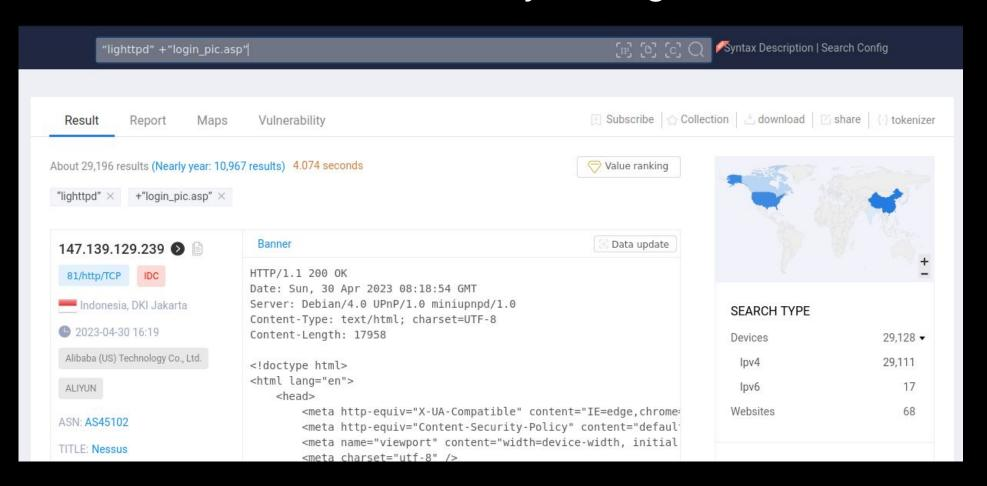


- Example: finding devices vulnerable to a certain CVE
- On Shodan, use vuln: CVE-XXXX-XXXXX to automatically find vulnerable devices. ZoomEye doesn't have this feature.
- Let's look at CVE-2019-16920 (router vuln)
 - Following this article
- We can find a "dork" that will detect vulnerable routers in the search results:

Dork: "lighttpd" + "login_pic.asp"



- Search the dork on ZoomEye and get a list of IPs







- If you want to manipulate this data, use the Python CLI!
- Some vulnerabilities take work to exploit. Others... do not.
 - think: completely unsecured root shell via telnet or ssh
 - unsecured MongoDB instance (I have some stories)
 - unsecured Jenkins instance (this is how the no-fly list was leaked, and David has some stories)

root@ubuntu:/#

Approach administrators in good faith



In the wild, we are able to find many different examples of what you can explicitly find on zoomeye, here is an example of such a case:

- Browsing Zoomeye for random IPs
 - Making sure there has been recent activity
- Find exposed port(s) using netmap
- Start digging further and seeing the extent:
 - Create your own shell?
 - Accessing an admin panel?
 - Seeing credentials?
- Again: always act responsibly and act in good faith



0	A	Android	8 mo 17 days	8 mo 17 days	2 min 6
0 2	ے	Dev	o ilio 17 days	o iiio 17 days	sec
0	٥	Android Live	10 mo	10 mo	1 min 28 sec
0	IỘI	iOS Dev	10 days	3 mo 2 days	7 min 33 sec
0	@	iOS Live	7 mo 25 days	7 mo 25 days	5 min 6 sec





Т	Р	Store ↓	Domain	ID	Name
O	1		(global)		
O			(global)		USERNAME
O			(global)		PASSWORD
@			(global)	AUTOMATION_GMAIL_PASSWORD	AUTOMATION_GMAIL_PASSWORD
O			(global)	SLACK_TOKEN	SLACK_TOKEN
			(global)		
***	19		(global)		
®	1		(global)		(SSH credential for github)
®			(global)		ssh key for github)

Credentials are locked and encrypted:(



Credentials are locked and encrypted :(
They gave me a console :)



Credentials are locked and encrypted :(
They gave me a console :)

```
Console Output

Skipping 76 KB.. Full Log

w: /Users/administrator

w: /Users/administrator/

Void!): AsyncTask<Void!, Void!, JSONObject!>!' is deprecated. Deprecated in Java
```



We are able to execute build tasks to farm all of the credentials inside of the system

```
pipeline {
  agent any
  stages {
    stage('TOKEN_EXAMPLE') {
      steps {
        script {
          withCredentials([
            usernamePassword(credentialsId: 'SLACK',
              fakeVariable: 'fakeToken')
          1) {
            print 'fakeToken=' + fakeVariable
            print 'fakeToken.collect { it }=' + fakeVariable.collect { it }
```



The IoT overall:

Jenkins and MongoDB are only two examples of systems that have a open port. However, the list is extensive:

- Printer systems
- Any sort of cameras
- Mińecraft servers
- So on....

Lessons learned:

- Systems itself have many different human made errors that
- allow for this to happen

 What can we have done differently here?

 IAPs, proper authentication, permissioned access, etc.

 You may receive a mixed bag of responses when reporting to companies. Always act in good faith.

The Bottom Line

- For internet-connected devices, security by obscurity does not exist!
- Scan your home network today
- If you discover a new CVE, check how common it is
- Don't snoop on/mess with other people's data





SIGPWNY